

Attachable Light for Electrosurgical Pencil

INSTRUCTIONS FOR USE















OPERATING CONDITIONS



STORAGE CONDITIONS





Pathy Medical, LLC 1000 Bridgeport Ave. Ste. 400 Shelton, CT 06484 Tel: +1-203-816-8000 • www.r



Tel: +1-203-816-8000 • www.pathymedical.com

LIGHT JACKET® DESCRIPTION

The Light Jacket® Attachable Light for Electrosurgical Pencil is offered as a sterile, one-time use disposable medical device for providing enhanced illumination of the surgical site when attached to an electrosurgical pencil.

INTENDED USE

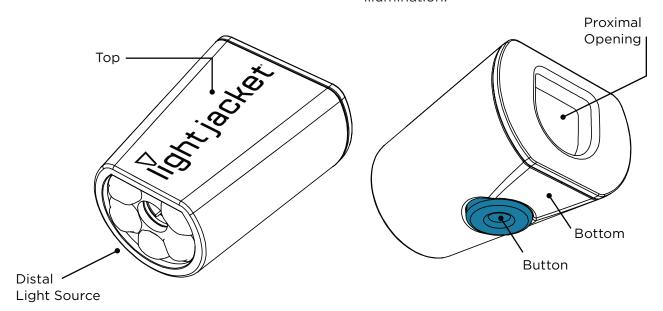
The device is a self-powered light source attachment to electrosurgical pencils and is intended to provide visible illumination of the surgical field.

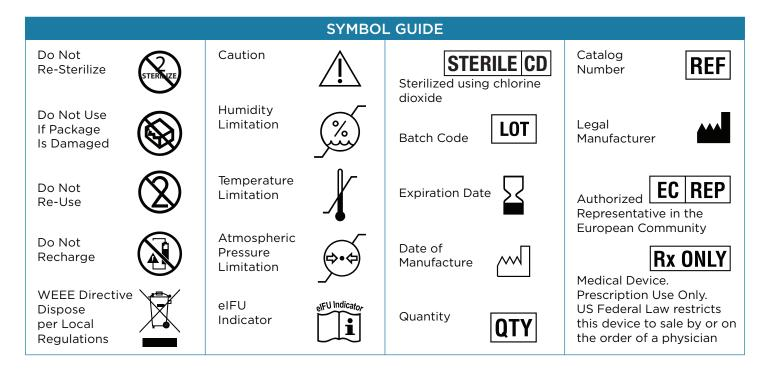
INDICATIONS FOR USE

This single-use device is indicated for use by healthcare professionals on patients undergoing surgery where the use of an electrosurgical pencil is required.

PERFORMANCE CHARACTERISTICS

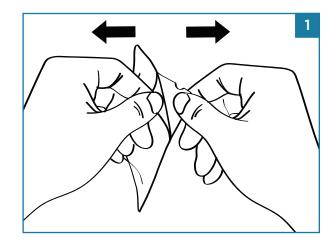
A single-use, sterile, active medical device containing battery-powered LED lights that activate when attached to an electrosurgical pencil for up to 60 minutes of continuous illumination or up to 2 hours of intermittent illumination.



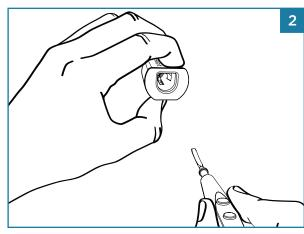


LIGHT JACKET® DIRECTIONS FOR USE

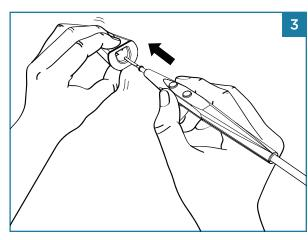
1. Using aseptic technique, open sterile package and transfer the Light Jacket® onto sterile field.



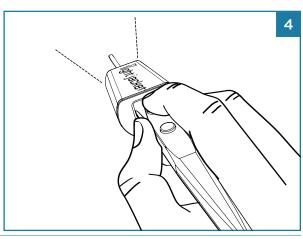
2. Hold the Light Jacket® so light source is positioned distally. Align Buttons/Rocker Switch of electrosurgical pencil with the Light Jacket® logo (top).

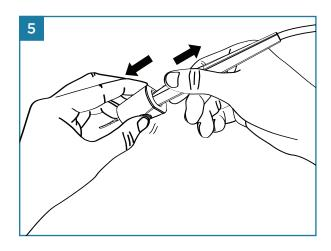


3. With thumb on button (bottom), squeeze until button is fully depressed. Insert electrosurgical pencil into proximal opening of the Light Jacket® until it stops. The Light Jacket® will illuminate.



4. Release button to secure the Light Jacket® onto electrosurgical pencil. The Light Jacket® will remain illuminated for up to 2 hours of intermittent use.





- 5. To remove the Light Jacket® from electrosurgical pencil, squeeze button with thumb until fully depressed. Remove electrosurgical pencil. Light will deactivate.
- **6.** When the battery is low, the Light Jacket® will flash and remain illuminated for 30 seconds. If continued illumination is required, replace the Light Jacket® immediately.
- 7. Dispose of used Light Jacket® in proper manner for surgical waste and in accordance with local laws.

WARNINGS

- Do not shine Light Jacket® into eyes. May cause temporary blindness.
- Do not install or remove Light Jacket® while over an open surgical cavity.
- Do not leave Light Jacket® in a patient cavity.
- Do not insert finger(s) into Light Jacket®.
- Fire/Explosion/Burn Hazard. Do not crush, disassemble, incinerate, or heat batteries above 100°C/212°F.
- The Light Jacket® contains non-rechargeable batteries. Do not recharge batteries. Dispose of batteries in accordance with local laws.
- Use with untested electrosurgical pencils may result in improper attachment, improper light activation/deactivation, and/or damage to the device or pencil.
- Do not reuse. Reuse can lead to infection, contamination, or battery failure.

RECOMMENDATIONS

- Users should add Light Jacket® to the surgical count.
- Light Jacket® should be attached and removed no more than ten times.
- Light Jacket® should be used to enhance lighting and not as only source of light.
- Light Jacket® is tested for compatibility with the following electrosurgical pencils†:

| Covidien™* Edge™*/Valleylab™* Button Switch Pencil | Covidien™* Edge™*/Valleylab™* Rocker Switch Pencil |
|--|--|
| Megadyne™* Button Switch Pencil | Megadyne™* Rocker Switch Pencil |
| ConMed®* GoldLine®* Push Button Pencil | ConMed®* GoldLine®* Rocker Switch Pencil |
| Medline®* Vega Series Cautery Pencil, Push-Button | Medline®* Vega Series Cautery Pencil, Rocker |





Emergo Europe, Prinsessegracht 20, 2514 AP, The Hague, Netherlands

†The Light Jacket^{*} is not compatible with the Covidien™* Force TriVerse™* and PlasmaBlade®*.

Light Jacket, Pathy Medical and their associated logos are trademarks of Pathy Medical, LLC. *All other trademarks are the property of their respective owners.

